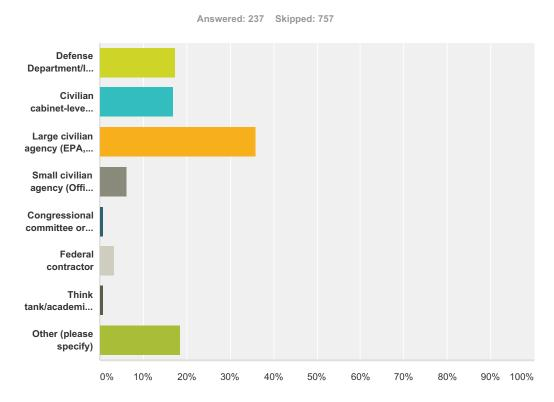


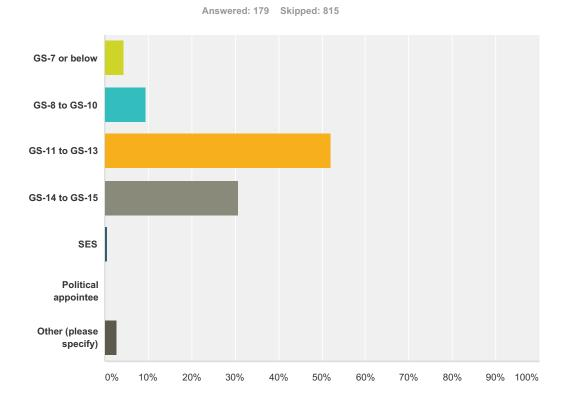
Q1 What is your age?

Answer Choices	Responses	
20-24 years old	4.93%	49
25-29 years old	26.36%	262
30-34 years old	43.86%	436
35-39 years old	11.77%	117
40-44 years old	3.02%	30
45-49 years old	2.72%	27
50-54 years old	3.32%	33
55-59 years old	1.91%	19
60-64 years old	1.01%	10
	1.11%	11
Older than 65 years old		
Total		994



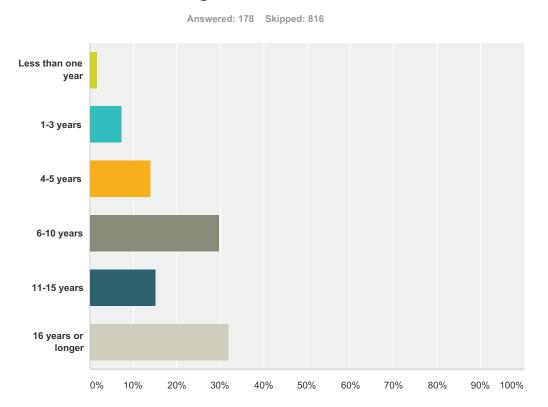
Q2 I work for:

Answer Choices	Responses	
Defense Department/Intelligence Community	17.30%	41
Civilian cabinet-level agency	16.88%	40
Large civilian agency (EPA, etc.)	35.86%	85
Small civilian agency (Office of Special Counsel, etc.)	6.33%	15
Congressional committee or lawmaker	0.84%	2
Federal contractor	3.38%	8
Think tank/academic institution	0.84%	2
Other (please specify)	18.57%	44
Total		237



Q3 What is your grade or equivalent?

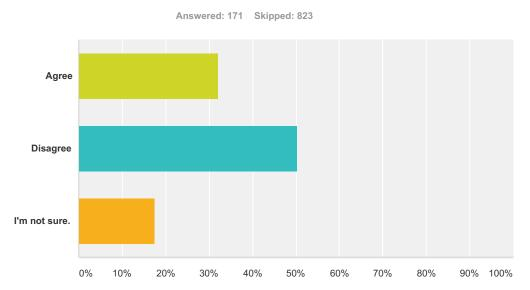
Answer Choices	Responses	
GS-7 or below	4.47%	8
GS-8 to GS-10	9.50%	17
GS-11 to GS-13	51.96%	93
GS-14 to GS-15	30.73%	55
SES	0.56%	1
Political appointee	0.00%	0
Other (please specify)	2.79%	5
Fotal		179



Q4 How long have you worked in federal government?

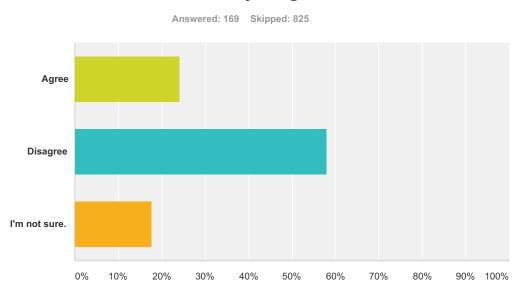
Answer Choices	Responses
Less than one year	1.69% 3
1-3 years	7.30% 13
4-5 years	14.04% 25
6-10 years	29.78% 53
11-15 years	15.17% 27
16 years or longer	32.02% 57
Total	178

Q5 My agency is recruiting and hiring the new, young talent it needs to carry out its mission.



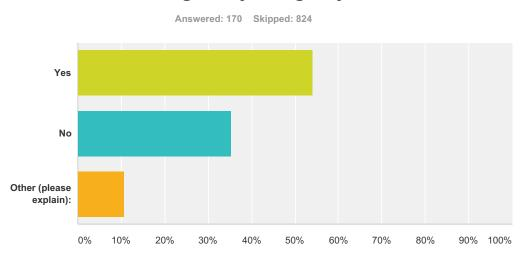
Answer Choices	Responses	
Agree	32.16%	55
Disagree	50.29%	86
I'm not sure.	17.54%	30
Total		171

Q6 My agency is making an effort to retain new, young talent.



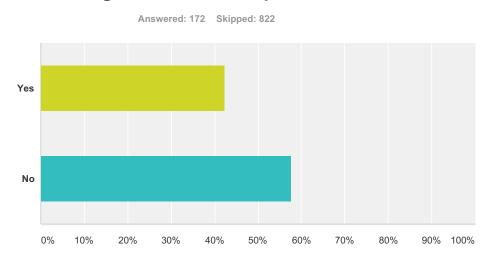
Answer Choices	Responses	
Agree	24.26%	41
Disagree	57.99%	98
I'm not sure.	17.75%	30
Total		169

Q7 Have you helped train or mentor a young colleague at your agency?



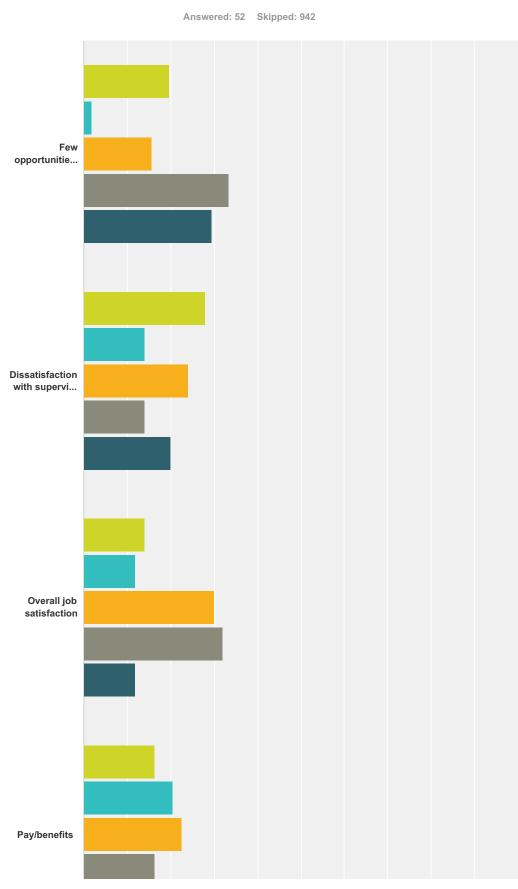
Answer Choices	Responses
Yes	54.12% 92
No	35.29% 60
Other (please explain):	10.59% 18
Total	170

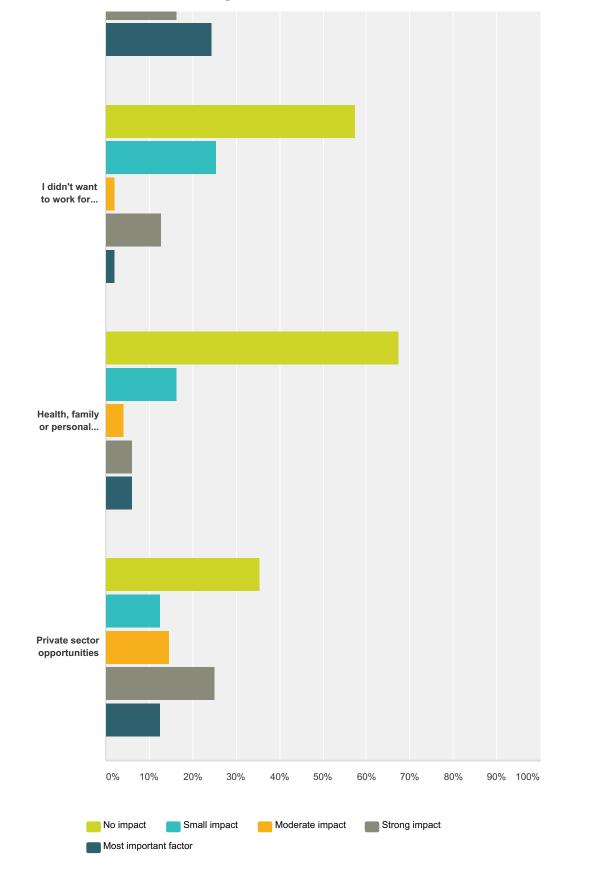
Q8 Have you ever worked for federal government in the past?



Answer Choices	Responses
Yes	42.44% 73
No	57.56% 99
Total	172

Q9 What factors impacted your decision to leave government?

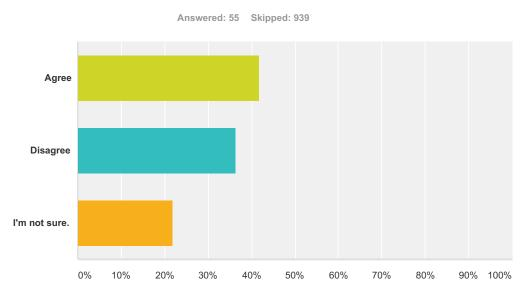




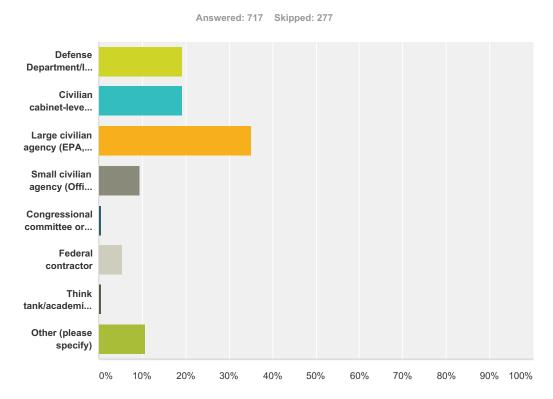
	No impact	Small impact	Moderate impact	Strong impact	Most important factor	Total
Few opportunities for promotion/upward mobility	19.61%	1.96%	15.69%	33.33%	29.41%	
	10	1	8	17	15	51

Dissatisfaction with supervisor or manager	28.00%	14.00%	24.00%	14.00%	20.00%	
	14	7	12	7	10	
Overall job satisfaction	14.00%	12.00%	30.00%	32.00%	12.00%	
	7	6	15	16	6	
Pay/benefits	16.33%	20.41%	22.45%	16.33%	24.49%	
	8	10	11	8	12	
I didn't want to work for government anymore	57.45%	25.53%	2.13%	12.77%	2.13%	
	27	12	1	6	1	
Health, family or personal reasons	67.35%	16.33%	4.08%	6.12%	6.12%	
	33	8	2	3	3	
Private sector opportunities	35.42%	12.50%	14.58%	25.00%	12.50%	
	17	6	7	12	6	

Q10 My company is actively recruiting and hiring the new, young talent it needs to carry out its mission.

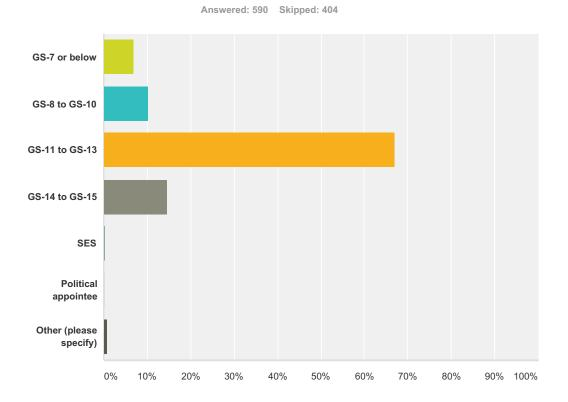


Answer Choices	Responses	
Agree	41.82%	23
Disagree	36.36%	20
I'm not sure.	21.82%	12
Total		55



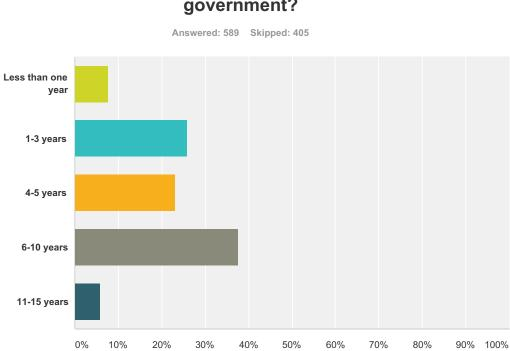
Q11 I work for:

Answer Choices	Responses	
Defense Department/Intelligence Community	19.11%	137
Civilian cabinet-level agency	19.25%	138
Large civilian agency (EPA, etc.)	35.01%	251
Small civilian agency (Office of Special Counsel, etc.)	9.34%	67
Congressional committee or lawmaker	0.70%	5
Federal contractor	5.44%	39
Think tank/academic institution	0.56%	4
Other (please specify)	10.60%	76
otal		717



Q12 What is your grade or equivalent?

Answer Choices	Responses	
GS-7 or below	6.95%	41
GS-8 to GS-10	10.17%	60
GS-11 to GS-13	67.12%	396
GS-14 to GS-15	14.58%	86
SES	0.17%	1
Political appointee	0.17%	1
Other (please specify)	0.85%	5
Total		590

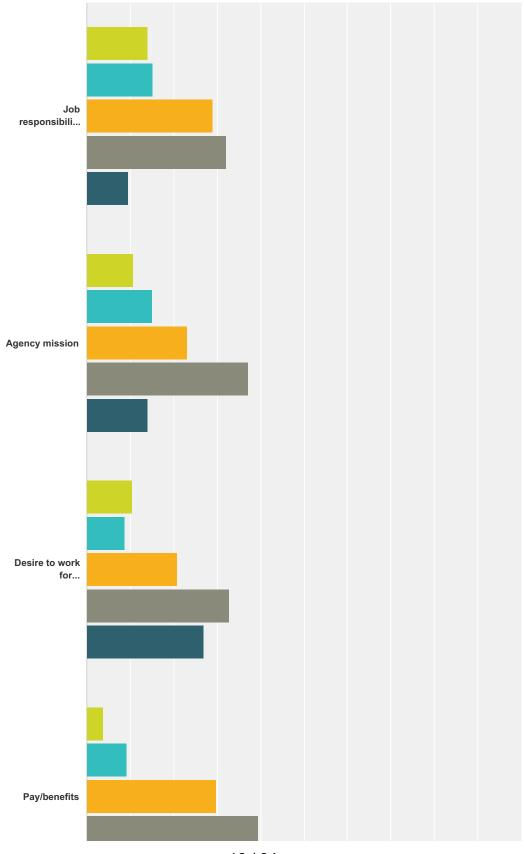


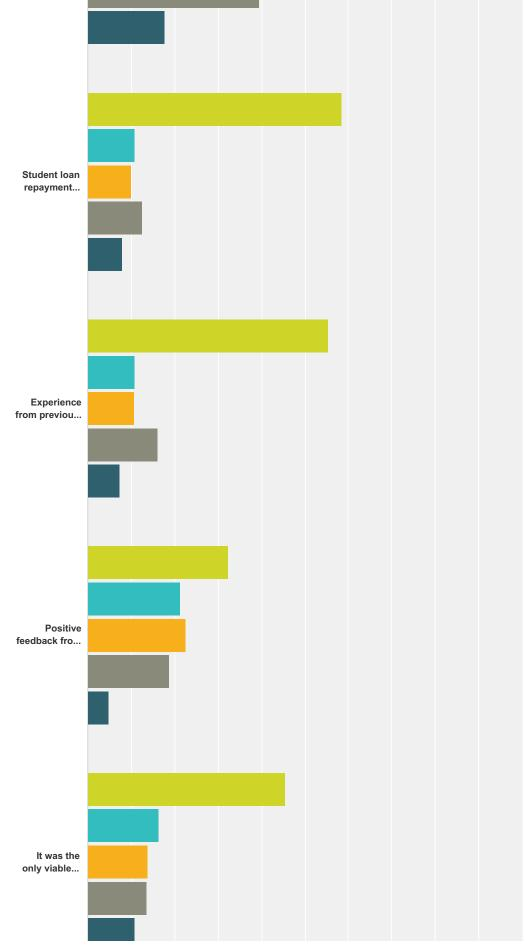
Q13 How long have you worked in federal government?

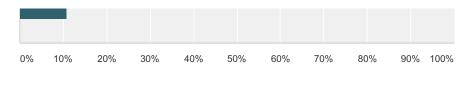
Answer Choices	Responses
Less than one year	7.81% 46
1-3 years	25.81% 152
4-5 years	23.09% 136
6-10 years	37.52% 221
11-15 years	5.77% 34
Total	589

Q14 What factors impacted your decision to accept a job in the federal government?

Answered: 558 Skipped: 436







No impact 💦 🗧 Small impact

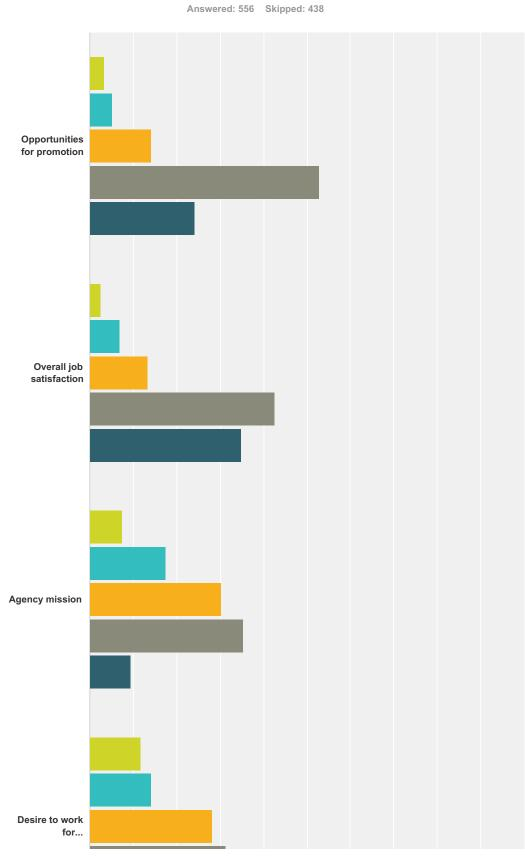
Moderate impact

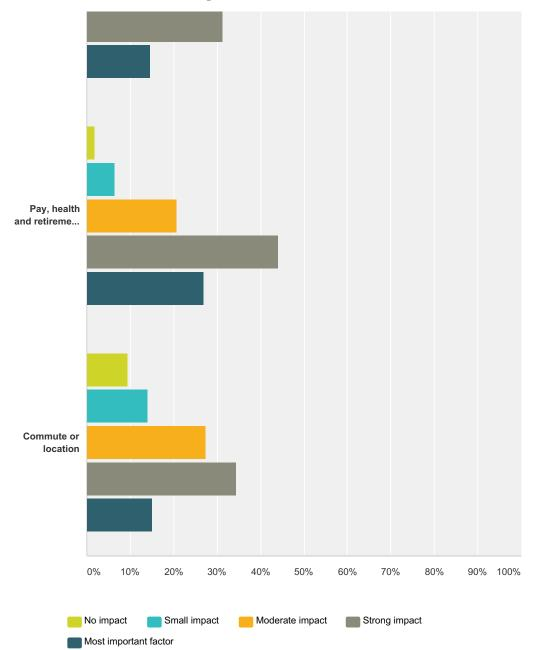
Strong impact

Most important factor

	No impact	Small impact	Moderate impact	Strong impact	Most important factor	Tota
Job responsibilities or title	13.98%	15.23%	29.03%	32.08%	9.68%	
	78	85	162	179	54	55
Agency mission	10.63%	14.95%	23.24%	37.12%	14.05%	
	59	83	129	206	78	55
Desire to work for government/public service	10.49%	8.86%	20.98%	32.73%	26.94%	
	58	49	116	181	149	5
Pay/benefits	3.78%	9.19%	29.91%	39.46%	17.66%	
	21	51	166	219	98	5
Student loan repayment program or similar incentives	58.53%	10.95%	10.05%	12.57%	7.90%	
	326	61	56	70	44	5
Experience from previous government internship/fellowship	55.32%	10.81%	10.63%	16.04%	7.21%	
program	307	60	59	89	40	5
Positive feedback from friends, family, other colleagues	32.32%	21.36%	22.62%	18.85%	4.85%	
	180	119	126	105	27	5
It was the only viable option at the time	45.57%	16.27%	13.74%	13.56%	10.85%	
	252	90	76	75	60	5

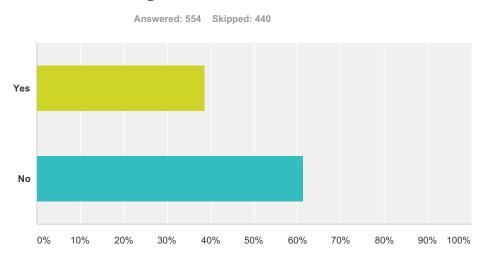
Q15 What factors have or will contribute to your decision to stay in the federal government?



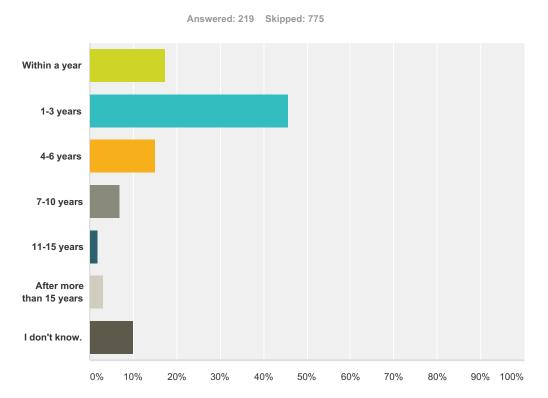


	No impact	Small impact	Moderate impact	Strong impact	Most important factor	Total
Opportunities for promotion	3.42%	5.22%	14.21%	52.88%	24.28%	
	19	29	79	294	135	55
Overall job satisfaction	2.52%	6.85%	13.33%	42.52%	34.77%	
	14	38	74	236	193	55
Agency mission	7.45%	17.64%	30.18%	35.27%	9.45%	
	41	97	166	194	52	55
Desire to work for government/public service	11.73%	14.26%	28.16%	31.23%	14.62%	
	65	79	156	173	81	55
Pay, health and retirement or other benefits	1.81%	6.51%	20.61%	44.12%	26.94%	
	10	36	114	244	149	55
Commute or location	9.40%	13.92%	27.31%	34.36%	15.01%	
	52	77	151	190	83	55

Q16 Do you anticipate leaving the federal government?



Answer Choices	Responses	
Yes	38.63%	214
No	61.37%	340
Total		554

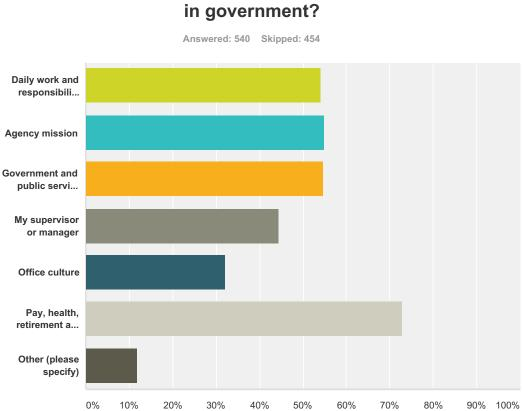


Q17 If you	anticipate leaving	government,
	when?	

nswer Choices	Responses	
Within a year	17.35%	38
1-3 years	45.66%	100
4-6 years	15.07%	33
7-10 years	6.85%	15
11-15 years	1.83%	2
After more than 15 years	3.20%	7
l don't know.	10.05%	22
otal		219

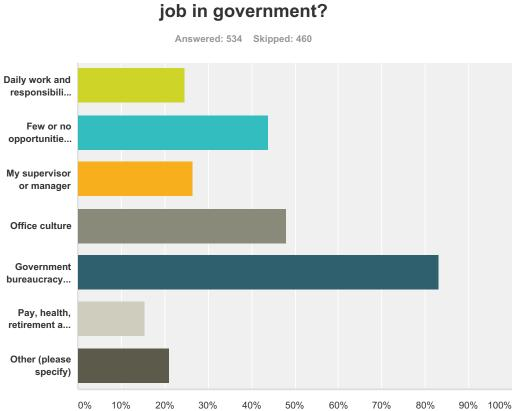
Q18 If you don't anticipate leaving government, why not?

Answered: 294 Skipped: 700



nswer Choices	Responses	
Daily work and responsibilities	54.07%	292
Agency mission	55.00%	297
Government and public service mission	54.63%	295
My supervisor or manager	44.44%	240
Office culture	32.22%	174
Pay, health, retirement and other benefits	72.78%	393
Other (please specify)	11.85%	64
tal Respondents: 540		

Q19 What do you like about your current job in government?

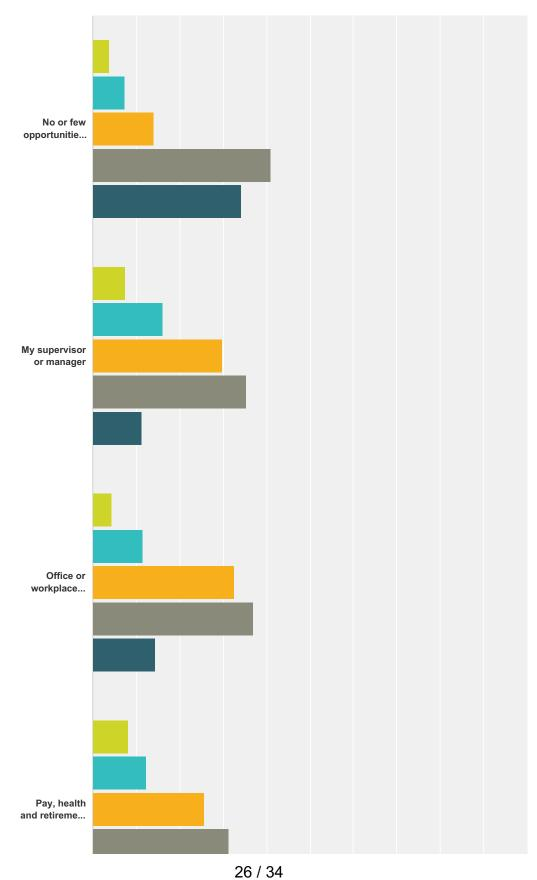


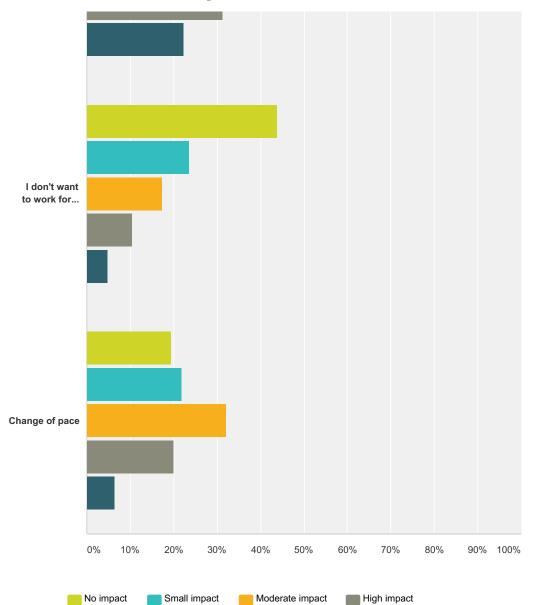
swer Choices	Responses	;
Daily work and responsibilities	24.53%	131
Few or no opportunities for promotion or upward mobility	43.82%	234
My supervisor or manager	26.59%	142
Office culture	47.94%	256
Government bureaucracy (budget related challenges, political climate, federal regulations/rules, etc.)	83.15%	444
Pay, health, retirement and other benefits	15.36%	82
Other (please specify)	21.16%	113
tal Respondents: 534		

Q20 What do you dislike about your current job in government?

Q21 What factors would impact your decision to leave government?

Answered: 542 Skipped: 452

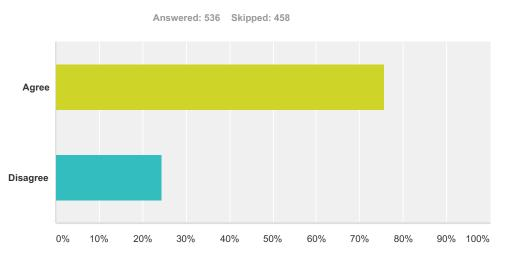




	No impact	Small impact	Moderate impact	High impact	Most important factor	Total
No or few opportunities for promotion	3.72%	7.25%	13.94%	40.89%	34.20%	
	20	39	75	220	184	538
My supervisor or manager	7.45%	16.01%	29.80%	35.38%	11.36%	
	40	86	160	190	61	537
Office or workplace culture	4.48%	11.57%	32.65%	36.94%	14.37%	
	24	62	175	198	77	536
Pay, health and retirement or other benefits	8.08%	12.41%	25.75%	31.39%	22.37%	
	43	66	137	167	119	532
I don't want to work for government anymore	43.79%	23.52%	17.40%	10.52%	4.78%	
	229	123	91	55	25	523
Change of pace	19.47%	21.93%	32.14%	20.04%	6.43%	
	103	116	170	106	34	52

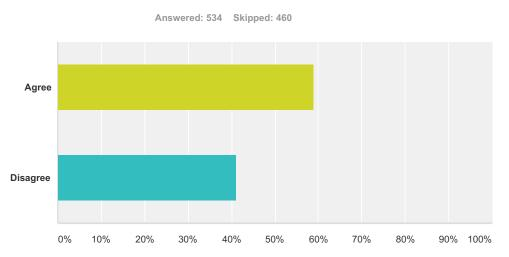
Most important factor

Q22 There are opportunities for me to develop my skills and career in the federal government.

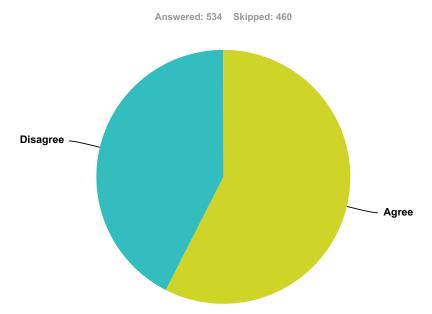


Answer Choices	Responses	
Agree	75.56%	405
Disagree	24.44%	131
Total		536

Q23 My agency provides or helps me find sufficient training opportunities.

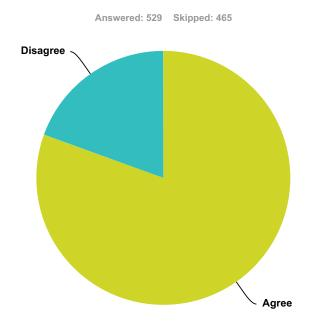


Answer Choices	Responses	
Agree	58.80%	314
Disagree	41.20%	220
Total		534



Q24 I envision a future career for myself at my agency.

Answer Choices	Responses	
Agree	57.49%	307
Disagree	42.51%	227
Total		534

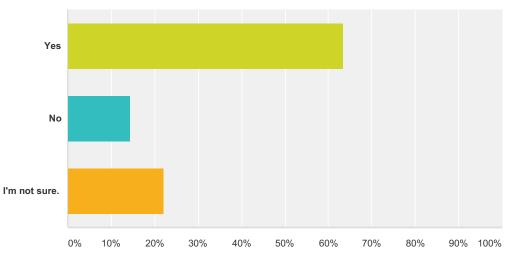


Q25 I envision a future career for myself in the federal government.

Answer Choices	Responses	
Agree	80.53%	426
Disagree	19.47%	103
Total		529

Q26 Are you perceived differently in the federal workplace because of your age?

Answered: 536 Skipped: 458



Answer Choices	Responses	
Yes	63.43%	340
No	14.37%	77
I'm not sure.	22.20%	119
Total		536

Q27 Please leave any additional thoughts about your experience as a young federal employee or any comments about working with a younger generation in the workplace.

Answered: 321 Skipped: 673

Q28 If you would to share more about your experience, please include your contact information.

Answered: 131 Skipped: 863

Answer Choices	Responses	
First name	100.00%	131
Email address	96.18%	126
Phone number	70.23%	92